



















#### BS EN 1634 PART 1:2000

BS EN 1634 Is the European Fire Safety Standard for determining the fire resistance of door and shutter assemblies, including door hardware.

#### **CE MARKING**



CE Marking is certification to the highest levels of attestation required by the Construction Products Directive. The CE Mark indicates that the product has been successfully 3rd Party performance / fire tested and that the producing factory has passed stringent Factory Production Control audits, carried out by a UKAS notified certification body.



Certifire is an independent third party scheme providing high quality, voluntary, product conformity for the passive fire sector. The requirements are based on those of CE marking, but whereas the CE mark reflects compliance with minimum regulatory requirements. Certifire is product certification at a higher level. Additional requirements are ISO9001:2000 certification, independent audit testing and a comprehensive field of application document based on carefully chosen tests. Designed to give confidence to specifiers enforcement authorities and building owners/occupiers, the Certifire scheme is recognized by regulatory authorities both in the UK and Overseas.



### COMPANY PROFILE

INTER GLOBE I G A General Trading LLC was established in the Year 2005 to cater to the needs of Concrete Pump Industry in United Arab Emirates. Having grown in the years, IGGT has extended its Netwok to Auto Spareparts Division - Heavy Vehicles. After establishing stronghold in U.A.E., IGGT spread its wings to Nationwide services to Oman and Qatar. Now with total branches of 5 (Sharjah, Dubai, Qatar and Muscat), IGGT is a pioneer in the field of Concrete Pump parts / Auto Spareparts.

With the success in the Industry, IGGT further expanded its operations in the field of Architectural Ironmongery, IGGT - Architectural Ironmongery Division, offers a comprehensive range of Ironmongery Products – Lever Handles, Mortice Cylindrical Lockcases, Door Closers, Ball Bearing Butt Hinges, Panic Hardwares and various other Ironmongery accessories to suite for Commercial / Residential Buildings, Villas, Mixed Use Development Buildings and Door Suppliers.

With extensive Ironmongery experience, IGGT offers a full and professional service to meet any level or type of customer requirement. IGGT also advise its Customers regarding the selection of suitable Ironmongery depends upon the Door type – Fire Rated / Non-Fire Rated and its various types of application.

We are supplying high quality ironmongery materials from world renowned brands IR-Briton (UK), Allegion (UK), ASSA ABLOY (USA), SOSS (USA), ABLOY (Finland), FRASCIO (Italy), I-GLOBE (EU), IKON (Germany), EURO PROTEC (EU), LORRIENT (Australia), KILARGO (Australia).















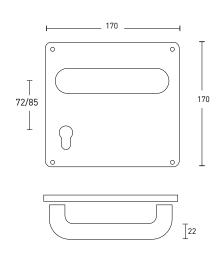
901.010.630 **IGLH.901.SS** 

Lever handle on rose with euro profile cylindrical escutcheon

Available Size: 19mm Dia, 22mm Dia

Finish: SSS, PSS





902.100.630 Lever handle on square plate

Available Size: Handle 22mm Dia, Square plate 170x170x1.5mm, c/c 72mm or 85mm

Finish: SSS, PSS



# **L**-GLOBE Tubular Lever Handle Series





903.006.630



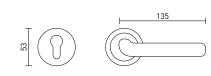


904.001.630

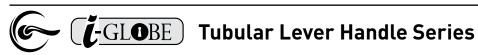
905.004.630







906.009.630







907.013.630





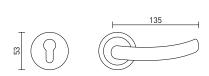
908.002.630





909.003.630





910.008.630







801.038.630





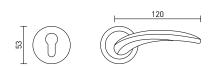
802.019.630





803.041.630





804.947.630



# **GLOBE** Solid Lever Handle Series







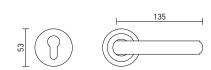
805.036.630





806.020.630



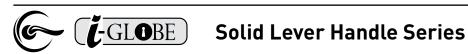


807.010.630

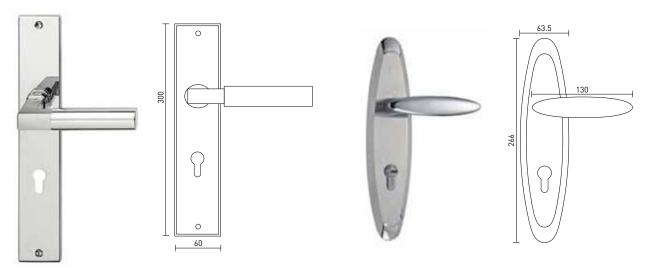




808.017.630







701.900.630 Lever handle on plate Size: 22x300x60, Finish: SSS, PSS

702.265.630 Lever handle on plate Size: 63.5x266x130, Finish: SSS, PSS



705.901.630 Lever Handle on Rose and Cylindrical Escutcheons Finish: SSS, PSS





704.109.630 Lever Handle on Rose and Cylindrical Escutcheons Finish: SSS, PSS

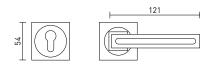
703.108.630 Lever Handle on Rose and Cylindrical Escutcheons Finish: SSS, PSS



## **Elegant Designs**

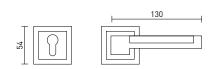






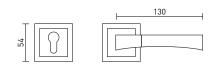
601.9293.618





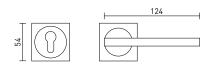
602.9292.618





603.9336.618





604.9229.618

Finish: Satin Nickel / Chrome



## **Elegant Designs**

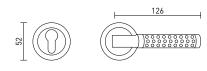






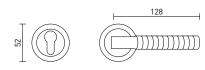
605.9611.618





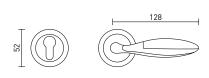
606.9206.618





607.9201.618





608.9288.618

# Frascio

## **Lever Handles**



**110 APOLLO** Lever Handle on Rose & Esc.

Size: 114x52mm Finish: Satin Chrome



**401 SOFT PLUS** Lever Handle on Rose & Esc.

Size: 129x52mm

Finish: Polished Brass / Satin Brass

## **Door Knobs**



**G28 SNCP** Size: 60mm dia - 86x54mm



G-14 PVD Size: 74mm dia - 80.5x79mm

Finish: Inox Chrome



**SE 100 SS** Size: 50mm dia - 86x54mm

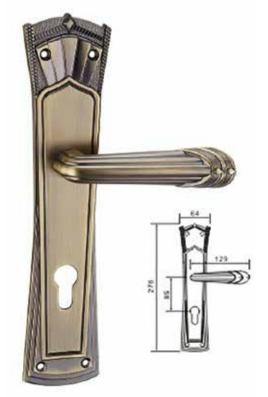


**G-22 SN** Size: 60mm dia - 68x79mm

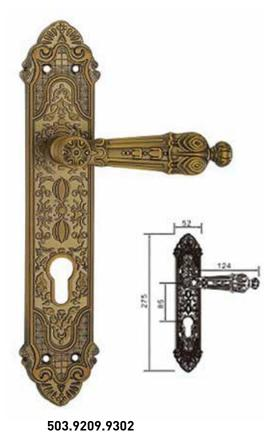


## **Antique Designs**





501.9377.9370



502.9806.9712



504.9640.9225



## GLOBE ro Profile High Security Cylinders





EURO PROTEC is the high-end version of locking systems and meets exacting standards regarding Security, versatility and convenience. No locking system is ever the same as any other. EURO PROTEC locking cylinders are always the right choice.

#### Features:

- Extruded solid brass body. Plug and mushroom anti-pick pins.
- Top pins made of Solid Brass
- Bottom pins of Anti Drill Stainless Steel.
- Two Line bottom pins.
- Springs made from special treated bronze for lasting tension.
- Available with 5 pins and 6 pins
- Self lubricating cam from sintered steel.
- All Cylinders supplied with 3 keys.
- Option of master keying systems
- Complies with DIN 18254 Standard.





860.DP.60.SN	60mm
870.DP.70.SN	70mm
880.DP.80.SN	80mm
890.DP.90.SN	90mm



**EURO PROFILE KNOB CYLINDER** 

860.KP.60.SN	60mm
870.KP.70.SN	70mm
880.KP.80.SN	80mm
890.KP.90.SN	90mm



**EURO PROFILE PRIVACY CYLINDER** 

860.WC.60.SN	60mm
870.WC.70.SN	70mm
880.WC.80.SN	80mm
890 WC 90 SN	90mm

Special sizes 100mm and above - available upon request.

**EURO PROFILE SINGLE CYLINDER** 

45mm

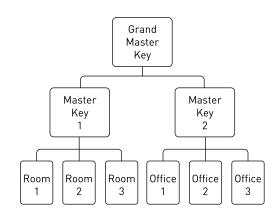
845.SC.45.SN



SINGLE CYLINDER THUMB TURN

845.SK.45.SN 45mm

### **GRAND MASTER KEY SYSTEM**





## **Mortice Lockcase**





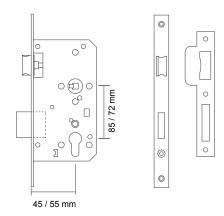






#### Features:

Heavy duty spring mechanism Double Throw dead bolt extension 55 / 60mm backset, 72mm centers Easy reversible latch bolt without tampering lock mechanism. Cylinder can withdraw both Latch and Dead bolt - offers safety combined with security. Dimension according to DIN 18251 Suitable for Fire Rated Doors CE Marked Conforms to BS EN 12209



ZDL.7255.SS Mortice Lockcase, CE Marked, CERTIFIRE, Fire Rated

Size: 55mm BS Finish: SSS

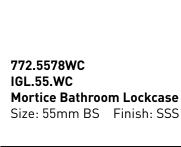
771.5572 Z IGL.55.PZW Mortice Lockcase, CE Marked Size: 55mm BS Finish: SSS

771.850.045 IGL.45.PZW Mortice Lockcase, 85mm C/C Size: 45mm BS Finish: SSS





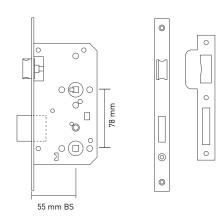






#### Features:

55mm Backset, 78mm Centres SS 304 forend and strike plate SS 304 latch bolt and Dead Bolt SS 304 spindle follower BS EN 12209 Standard Suitable for bathroom or toilet doors Lever handle retracts latchbolt. Thumb turn operates deadbolt.






## **Mortice Lockcase**





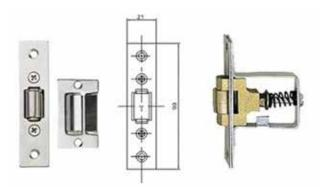
#### 773.8508.630 (5572 ZD) **Mortice Dead Lockcase**

- Euro profile cylinder operation
- Backset 55 mm; Forend 22x138 mm
- Two turn bolt extension
- Cylinder can withdraw Dead bolt offers safety combined with security
- Successfully included in fire test to BS 476: Part 22 for use on 90 minutes fire door



#### 775.852.630 **Mortice Hook Lock**

- Cylinder operated mortice lock for sliding doors.
- 50 mm Backset
- Solid brass hook
- Forend 22 x 156 mm



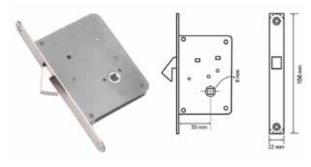
777.201.630 **ROLLER LATCH** Size: 54x90

Finish: SSS



#### 774.8518.630 (5572 ZL) Mortice Latch Lockcase

- Balanced spring mechanism, suitable for both sprung and unsprung lever for long life Operation.
- Easy reversible latch
- Backset 55 mm; Forend 22x138 mm
- Successfully included in fire test to BS 476: Part 22 for use on 90 minutes fire door



#### 776.853.630 Mortice Hook Lock (WC DOOR)

- Privacy function mortice lock for sliding doors.
- 50 mm Backset
- 8 mm square spindle holes
- Solid brass hook
- Forend 22 x 156 mm



778.855.630 **BUDGET LOCK** Size: 36mm BS Finish: SSS



## **Pull Handles**





### Pull Handle bolt through fixing

440.019.150	19x150mm
110 010 005	40.005
440.019.225	19x225mm
//0.000.000	22225
440.022.225	22x225mm
440.022.300	22x300mm
	EEMOOOIIIII
Finish: SSS, PSS	



T-BAR Pull Handle Back to Back

443.032.800	32 x 800mm
443.032.100	32 x 1000mm
443.032.150	32 x 1500mm
443.032.200	32 x 2000mm

Finish: SSS, PSS



### Pull Handle back to back fixing

441.019.150	19x150mm
441.019.225	19x225mm
441.022.225	22x225mm
441.022.300	22x300mm

Finish: SSS, PSS



Pull Handle on Rose fixing

19x225mm
19x300mm
22x225mm
22x300mm

Finish: SSS, PSS



### CRANK PULL HANDLE, Back to Back

444.025.300	25 x 300mm
444.025.450	25 x 450mm
443.032.450	32 x 450mm
444.032.600	32 x 600mm
Finish: SSS, PSS	

### SQUARE MITRED Pull Handle Back to Back

445.019.225	19 x 225mm
445.019.300	19 x 300mm
445.019.450	19 x 450mm
445.019.600	19 x 600mm

Finish: SSS, PSS

## **Push Plate**



446.860.300 Push plate 300 x 100 x 1.5 mm

446.860.400 400 x 100 x 1.5 mm Finish: SSS, PSS, PB



446.861.001 Push plate engraved PUSH 300 x 100 x 1.5 mm Finish: SSS, PSS, PB



446.870.001 19 mm dia Pull handle on plate 300 x 100 x 1.5 mm

Finish: SSS, PSS, PB

## **Kick Plate Mop Plate**



447.600.200 - 600 x 200 x 1.5 447.700.200 - 700 x 200 x 1.5 447.800.200 - 800 x 200 x 1.5 447.900.200 - 900 x 200 x 1.5 447.100.200 - 1000 x 200 x 1.5 447.110.200 - 1100 x 200 x 1.5

Finish: SSS, PSS, PB



## **Decorative Pull Handles**





301.336.307 Size: 307mm Finish: SNCP



302.110.300 Size: 300mm Finish: SNCP



303.144.274 Size: 274mm Finish: SNCP



304.201.430 Size: 430mm Finish: DAB, PVD



305.303.425 Size: 425mm Finish: PVD, AB



306.304.303 Size: 303mm Finish: PVD, AB



## **Accessories**





201.3704.630 **Door Stopper** Finish: SSS



202.3801.630 **Pedestal Door Stopper** Finish: SSS



203.3817.630 Wall Door Stopper on Rose Finish: SSS



204.3818.630 Wall Door Stopper Size: 76mm Finish: SSS



205.3819.630 **Coat Hook** Finish: SSS



206.3705.630 Wall Door Stopper / Coat Hook Finish: SSS



207.3853.630 Door Holder Finish: SSS



208.3850.626 Magnetic Door Holder Finish: SN



209.3820.626 **Door Viewer** Finish: SN



210.3805.626 **Door Chain** Finish: SN



211.3806.626 **Door Guard** Finish: SN



212.3825.630 Door Guard - Concealed Finish: SSS

### Other Finishes:

AB (Antique Brass), PSS (Polishes Stainless Steel), PB (Polished Brass), CP (Chrome Plate)



### **Accessories**





213.0037.630 Lever action flush bolt (Timber Door) Size: 19 x 203 mm, 25 x 203 mm Finish: Satin Stainless Steel



214.0037.630 Lever action flush bolt (Steel Door) Size: 171.5x25 mm 200mm bar Finish : Satin Stainless Steel



215.3802.626 **Dust Excluding Spring Socket** Size: 13mm Dia Finish: Satin Chrome





216.SW01.630 WC Escutcheon for disabled Finish: SSS

217.SW02.630 **WC Escutcheon** Finish: SSS / PSS

218.SW03.630 **WC** Escutcheon Finish: SSS



219.3707.626 **Toilet Lock** Finish: CP



227.5501.630 **WC Dead Lock** Size: 58mm BS Finish: SSS



220.0820.630 Escutcheon Finish: SSS



221.0821.630 Narrow escutcheon Finish: SSS



222.0301.630 Cylinder Pull Size: 43 x 68mm Finish: SSS



223.0901.630 Flush Pull Size: 120 x 40mm Finish: SSS



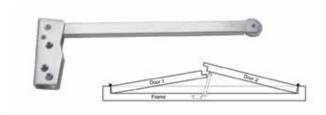
224.0003.630 Flush Pull Square Size: 70 x 70mm Finish: SSS

#### Other Finishes:




## **Accessories**





225.0280.630 **Door Selector** Finish: SSS



226.4250.630 **Door Selector** Sizes: 32", 42", 52" And 60"

Finish: SSS



250.822.630 Unisex symbol Size: 76mm dia Finish: SSS



250.823.630 Sex symbol - Male Size: 76mm dia Finish: SSS



250.824.630 Sex symbol - Female Size: 76mm dia Finish: SSS



250.825.630 Sex symbol - Disabled Size: 76mm dia Finish: SSS

## Name / Number Plates



251.826.630 Size: 305 x 76 x 1.5mm Finish: SSS



251.827.630 Size: 120 x 60 x 1.5mm Finish: SSS



251.828.630 Size: 120 x 60 x 1.5mm Finish: SSS



251.829.630 Size: 120 x 75 x 1.5mm Finish: SSS



251.830.630 Finish: SSS



251.831.630 Finish: SSS



251.832.630 Finish: SSS

#### Other Finishes:

AB (Antique Brass), PSS (Polishes Stainless Steel), PB (Polished Brass), CP (Chrome Plate)



## **E-GLOBE** Ball Bearing Butt Hinges









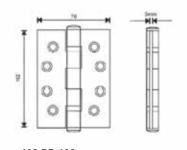
heavy load. (Anti Corrosive)

High Performance Hinge with Ball Bearing to carry

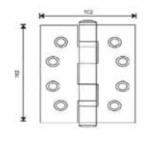
- Certified to BSEN 1935 Grade 13
- CE Marked
- **CERTIFIRE CF 714**
- Suitable for Fire Rated Doors.
- Effective Door weight: 120 KG (Based on 3 Hinges per door)
- warrington Supplied with 8 Screws (Specify door type - Steel / Timber)
  - Size: 102mm x 76mm x 3mm
  - Finish: Satin Stainless Steel SSS 304 Grade



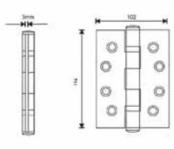




433.BB.630 Size: 102x76x3mm Finish: SSS



443.BB.630 Size: 102x102x3mm Finish: SSS



45434.BB.630 Size: 114x102x3.4mm Finish: SSS





218.117.630 218.117.630.FR Fire Rated Size: 117.48 x 28.58mm

Finish: SSS



**Spring Hinge** 

443.394.630.SA

Size: 4 x 4 x 3mm Finish: SSS



**Double Action Spring Hinge** 

543.103.630 - 125mm 544.103.630 - 150mm

Finish: SSS



## **Briton**



## **BRITON 5400 Series Lockcase**



Briton 5410 Cylinder Deadlock

Application: The deadbolt can be thrown and withdrawn from one side or from both as required depending on the cylinder selected. Conforms to: EN 12209 Classification: 2H810F3BC00



Briton 5430 Bathroom lock

Application: From both sides the lock can be operated by lever handle to withdraw the latchbolt. The 10mm throw deadbolt is operated from inside by a single turn of a thumbturn. The outside of the door can be fitted with an indicator and emergency release and operates in conjunction with the thumbturn via an 8mm spindle.

Conforms to: EN 12209 Classification: 2H810F-B020



#### Briton 5420 Cylinder Sashlock

Application: The lock can be operated by lever handles to withdraw the latchbolt. The deadbolt can be thrown and withdrawn from one or both sides as required depending on the cylinder selected. The cylinder to latch function will operate both deadbolt and latch.

Conforms to: EN 12209 Classification: 2H810F3BC20



**Briton 5440 Latch** 

Application: From both sides the lock can be operated by lever handle to withdraw the

latchbolt at all times. Conforms to: EN 12209 Classification: 2H810F-B020









## **Briton**



## **Emergency Exit Panic Hardware**

#### **Products to EN 1125**

"The most important thing you must consider when specifying panic exit hardware is who might be in the building in the event of an emergency."

The following range consists of a vertical panic bolt, rim panic latch and a mortice nightlatch operator. Each product is operated by a horizontal push bar which, when pushed in a downward arc, withdraws either the bolts or the latch, releasing the door for immediate escape in the event of an emergency.

Where personnel have not been trained in the location and operation of the buildings exit devices or members of the public have access, exit devices conforming to EN 1125 must be specified and installed.



#### Briton 376 vertical panic bolt

- · Two point locking for extra security
- · Anti-thrust device, prevents unauthorised retraction of the latch
- Suitable for use on single and double door applications
- Self-handed will suit both left and right handed doors
- Suitable for doors up to 2500mm high x 1300mm wide (extension rods are required to achieve maximum sizes)
- Optional models available include pullman latches, alarmed and manually dogged (hold open) functions
- Adjustable top and bottom shoots
- · Supplied with an easy clean socket
- Metal door variant with metal door strikes and machine screws, order 376M



Briton 378 reversible rim panic latch

- Suitable for use on single doors and the first opening leaf of double doors with rebated meeting stiles
- Supplied in left or right hand, but can be reversed on site
- Suitable for doors up to 1300mm wide
- Double door strike available for double rebated door applications
- · Available with manual dogging (hold openl
- · Can be used with rim cylinder fitted to the outside of the door
- · Metal door variant with metal door strikes and machine screws, order 378M



Briton 379.N mortice panic nightlatch

- · Suitable for use on single and the first opening leaf of double door applications
- Supplied right hand, but can be reversed on site
- Suitable for doors up to 1300mm wide
- Supplied with dual profile cylinder mortice nightlatch, accepts both euro and oval profile cylinders (cylinder not supplied)
- Anti-thrust device, prevents unauthorised retraction of the latch
- Optional models include alarmed and manually dogged (hold open) functions
- Metal door variant with metal door strikes and machine screws, order 379M.N



Briton 1413 E/LE External Locking - Lever Variant

A combination of market trends and the effect of The Disability Discrimination Act (DDA) has resulted in an increase in market demand for lever operation.



Briton 1438 **Push Pad Rim Latch** 

Pad operated Rim Latch Easy Reversible Security Grade 3: 2,000 Newtons



**Briton 378.DDS Double Door Strike** 









## **Briton**





## **Briton Stainless Steel Hinges**

Y4801.SS **Ball Bearing Butt Hinges, Fire Rated** 

Size: 102 x 76 x 3mm EN 1935 Grade 13 Standard

Classification Code: 476114013 CE

Available in Grade 304 and 316 Stainless Steel



Suitable for Wooden / Steel doors Tested for EN 1935:2002 Grade 13, CE Marked Maximum door weight: 120 kgs (3 Hinges per door)

## **Briton** Door Closers



#### **BRITON 121**

The Briton 121 compact overhead door closer is suitable for the most popular door sizes. It has all the characteristics of performance, durability, functionality and quality that specifiers have come to expect from a Briton door control.

Successfully tested to recommendations of EN1154 & EN1634

Fixed power size 2 -4, Supplied with fixings for regular and transom mounting only



#### **BRITON 2004 E**

Successfully tested to recommendations of EN1154 & EN1634 Power size: 4 CE Certified, Certifire Approved CF 111 Suitable for fire doors - tested to 2 hours



## **BRITON 1110**

The Briton 1100 series trimplate style closer is designed to provide a mid-range product with choice of the most popular options, in a concise, cost-effective package.

Successfully tested to recommendations of EN1154 & EN1634

Power size: 2 - 4

CE Certified, Certifire Approved CF 388 Suitable for fire doors - tested to 2 hours



#### **BRITON 2130**

Successfully tested to recommendations of EN1154 & EN1634 Wind through adjustable for power size 2-6 making it suitable for most door applications

including doors up to 1400mm wide and 120kg in weight CE Certified, Certifire Approved CF 111 Suitable for fire doors - tested to 2 hours



### **Door Closers**





#### 203.2001.770

Variable closing force, Size: 3,4 Standard Door 65 to 80 kg Body dimension: 188 x 42 x 63 mm Standard Arm Angle of opening: 180 Degree Rack and pinion Power shoe arm bracket Latching speed adjustable Option for full Cover Sweep Speed adjustable Warranty: 5 Years Finish: Silver



#### 203.730.005

Variable closing force, Size: 4 - 6 Standard / Heavy Door upto 120 kg Body dimension: 246 x 62 x 45 mm Standard Arm, Rack and pinion Angle of opening: 180 Degree Power shoe arm bracket Latching speed adjustable Option for Hold Open Arm Sweep Speed adjustable EN 1154 483113 Warrington 1121-CPD-AD0093

Warranty: 10 Years Finish: Silver Brand: DORINT



#### 203.385.005

Variable closing force, Size: 3 - 5 Standard / Heavy Door upto 120 kg Body dimension: 239 x 61 x 37 mm Track Arm Hold open

Rack and pinion Angle of opening: 120 Degree Power adjustable by spring Latching speed adjustable Sweep Speed adjustable Back Check EN 4852113

Warrington Report # 144029 Warranty: 10 Years Finish: Satin Nickel


Brand: DORINT





Brand: Euro Protec AK





Option for SS Door Closer Cover











#### **FLOOR SPRING**



204.840.630 **FLOOR SPRING** 

Finish: SSS

Door size: 950 mm - 105 kg = 204.843.630Door size: 1100mm - 150 kg = 204.844.630 Door size: 1250mm - 200 kg = 204.845.630





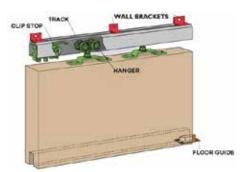


204.840.630.DA Double Action Accessories

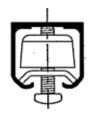


204.840.630.SA Single Action Accessories

#### **SLIDING DOOR SYSTEM**



205.841.626







## **INTER GLOBE Panic Hardware**









#### 6000 SERIES TOUCH BAR, UL Listed 6080F / 6090F /6050

Product Specification: Heavy Duty Commercial Grade 1 Rim Exit Devices

Conform to ANSI/ BHMA A156.3 Grade 1 UL and CUL listed UL Listed for 3 hours fire rated exit devices

Required Door thickness: 44mm Suitable for Door Width: 36" Latch Bolt Stainless steel 19mm throw Dead latch bolt Stainless steel 16mm Reversible Trim Device Length: 32" for 36" size door

Non - handed

#### 6000 SERIES VERTICAL ROD EXIT DEVICE, UL Listed 6080V / 6090V

**Product Specification:** Heavy Duty Commercial Grade 1 Rim Exit Devices

Conform to ANSI/ BHMA A156.3 Grade 1 UL and CUL listed UL Listed for 3 hours fire rated exit devices

Required Door thickness: 44mm Suitable for Door Width: 36" Reversible Trim Non-handed Device Length: 834mm Top Rod 1100mm, Bottom rod 960mm Vertical rod: 13mm round tubing








## **External Trim**



LHL550 **OUTSIDE TRIM** 

Size: 95.25 x 120 mm



ESC550PF **OUTSIDE TRIM with Cylinder** 

Size: 63.5 x 232 mm







#### **ASSA ABLOY Architectural hardware for Doors**

ABLOY products are the culmination of continuous R & D, testing and our ability to understand and solve customers' security related issues. Our continuing mission is to help people feel safer and more secure, without compromising the freedom in their daily lives.

ABLOY products are chosen worldwide for sensitive applications in the most exposed locations continually withstanding the harshest of elements in the most extreme of climates both on land and at sea. They are used extensively within high risk, high value markets as well as infrastructure, government and defence end users who demand the ultimate in high security.

ABLOY lock cases are constructed to meet the high requirements set by local authorities regarding forced entry and fire-ratings.

The exterior and interior handle range includes both classical handles and handles suited to modern design. ABLOY door handles are made from brass, stainless steel, aluminium and zinc, depending the usage. ABLOY door handles are available for Scandinavian and Euro profile DIN range.

The most important standards with escape routes are EN179 and EN1125. These strict standards set the base requirements to our product's opening and closing force, corrosion- and wear resistance and fire approval.

The CE marked products are always tested to meet a specific application. The CE marking certifies that the product conforms to this standard to be used in a specific environment, it ensures the safety and durability of the product.











## INTER GLOBE - Electronic Locking system



Hotek Hospitality Group provides safety- and comfort products for every segment of the hotel industry.

### Main technical data

- In accordance with ISO-14443A/B standards.
- Lock without a cable, current using 4 x standard AA batteries incl. low battery voltage alarm.
- Longevity of batteries minimum 2-3 years.
- Emergency cylinder and mechanical key to open the door in case of emergency.
- Electronic mortise, with anti-panic function and dead bolt lock.
- The lock draws the attention of the guest with a subtle alarm if the door is not properly closed.
- Once the lock is bolted on the inside by the guest, it is visible through the red glowing LED (privacy function).
- Optionally available with wall readers for control of electric doors and/or locks.
- Optionally available with intelligent energy control units for switching current in the hotel room.





A traditional hotel room door lock, converted to the lock of the future. That is what the Hotek 2900 CLASSIC RFID is. Quality and safety have been paramount in the development of this robust lock. The Hotek 2900 CLASSIC RFID is thus equipped with a built-in alarm, which is activated when the door is not properly closed. A feeling of safety for your guests and of great convenience to housekeeping.

## **Electronic Digital Locks**



Code: 1313

Code: 1313 K

Code: 1036 K

- CE Marked Mortice Lockcase
- Battery operated
- Pass Code protected (can be changeable)
- Over ride keys
- Low Battery alarm with Red Light Flash indicator
- Finish: SSS, CP, PB

# List of Projects

PROJECTS	Location
FGB Arena At Zayed Sports City	Abu Dhabi
EMAL Smelter Complex @ Khalifa Port	Abu Dhabi
AL MASAOOD Village, G+3 Staff Accommodation	Abu Dhabi
Industrial Warehouse for Al Masaood	Abu Dhabi
Hotel Premier Inn, Capital Centre ADNEC	Abu Dhabi
Ministry of Foreign Affairs	Abu Dhabi
HYDRA Villas - 155 Villas - TROJAN - Govt. of Abu Dhabi	Abu Dhabi
SKY TOWER, Al Reem Island	Abu Dhabi
HONDA Showroom	Abu Dhabi
Le Meridien Hotel	Dubai
Al BADIA Villas, Dubai Festival City (DFC)	Dubai
Prayer Hall at Dubai Festival City (DFC)	Dubai
IMPZ - International Media Production Zone - Office Building	Dubai
DEWA - Dubai Electricity & Water Authority, Jebel Ali Main Plant	Dubai
Al Shabab Academic Club	Dubai
Jumeriah English Speaking School @ Arabian Ranches	Dubai
Indoor SOCCER HALL, Al Khawaneej	Dubai
Jumeirah Golf Estate Villas	Dubai
G+9 Residential Apartment (AL JABER BUILDING), Al Barsha	Dubai
ARENCO Tower @ JBR, Sector 03	Dubai
Office Building for Bin Dasmal at Dubai Investment Park	Dubai
Office Building for GLOBAL PIPING	Dubai
RADISSON BLU Hotel at Business Bay	Dubai
EMAAR TOWER, Down Town Development Plot 12 & 13 - TOWER 2	Dubai
Labour Camp of M/s. Techno Steel Contracting	Dubai
Mosque at Al Quoz Industrial Area 4	Dubai
B+G+3P+18 FAIRVIEW RESIDENCY @ Business Bay, Dubai	Dubai
G+3 Residential Apartment at Muhaisna 4	Dubai
DP WORLD - HR Building	Dubai
Industrial Warehouse for CANARA STEEL CO.	Sharjah
LEXUS Car Showroom	Sharjah
G+4 Residential Building, Rolla	Sharjah
Military Project (KBR)	Bahrain
Pearl I & II - Pet Complex Octal, Salalah	OMAN
Villas for Mohd. Ibrahim Abdulla Al Fassi	OMAN
HAMAD MEDICAL CITY	QATAR





























**VON DUPRIN**.

# INTER GLOBE

## IGA GENERAL TRADING LLC

#### Office:

Warehouse No.11 Sharjah Industrial Area 18 Sharjah, UAE.

Tel: +971 6 5757 420 Fax: +971 6 5757 141 E-mail: iggtmong@eim.ae